

FishHawk Office Park - New Office Construction

16643 FishHawk Blvd, Lithia, FL 33547

For More Information:

813-254-6756 | EXT

Michael Braccia, P.A. | mike@baystreetcommercial.com
Scott Shimberg | scott@baystreetcommercial.com





16643 FishHawk Blvd, Lithia, FL 33547

Executive Summary



OFFERING SUMMARY

Sale Price: \$420,000-\$1,675,800

Price / SF: \$210 per SF

Cap Rate: 0.0%

NOI: \$0

Lot Size: 54,722 SF

Year Built: 2022

Building Size: 2,000-3,960 SF

Zoning: PD - Planned

Development

Market: Tampa-St.

Petersburg-Clearwater

Submarket: Brandon

PROPERTY OVERVIEW

Fishhawk office park "build to suit" opportunities available in the FishHawk Ranch community. There are two office pad sites that can accommodate spaces from 2,000 SF up to approximately 7,980 SF of medical or general office. "Cold Dark Shell" is presently \$210 per SF. Please contact listing agent for pricing guidance. A turnkey "build to suit" can be tailored to a buyer's specialized needs. 209 parking spaces with a 4.8 / 1000 ratio. This is the perfect opportunity to design and build your perfect office space in the growing Fishhawk market.

LOCATION OVERVIEW

Located just south of Lithia Pinecrest Rd in the FishHawk Ranch community just off FishHawk Blvd. Surrounded by various banks, schools, restaurants, and retail, as well as a host of other professional office users.





16643 FishHawk Blvd, Lithia, FL 33547

Additional Photos



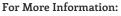




Bay Street Commercial | 611 West Bay Street | Tampa, FL 33606 | 813.625.2375 | www.baystreetcommercial.com



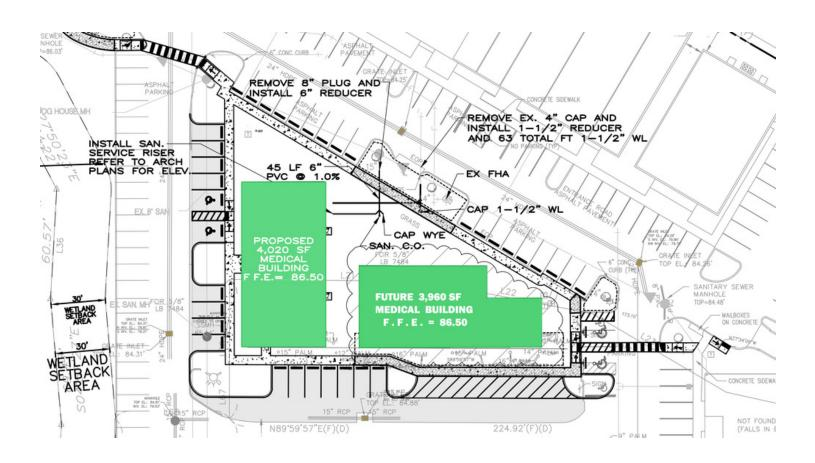
BayStreet Commercial





16643 FishHawk Blvd, Lithia, FL 33547

Site Plans

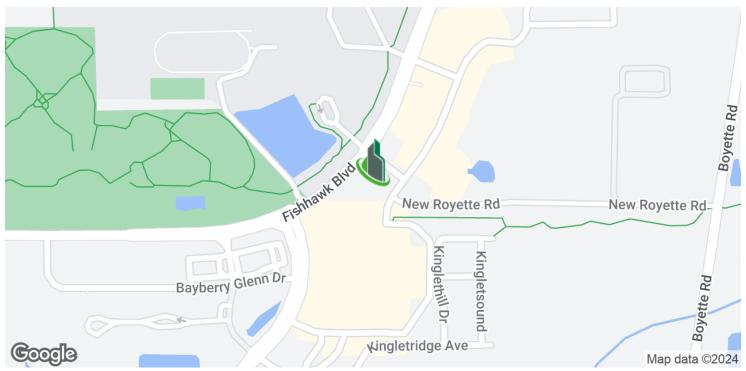


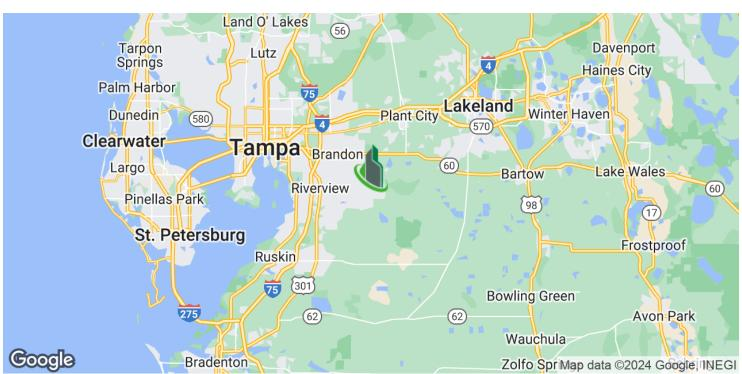




16643 FishHawk Blvd, Lithia, FL 33547

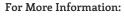
Location Map





Bay Street Commercial | 611 West Bay Street | Tampa, FL 33606 | 813.625.2375 | www.baystreetcommercial.com

5

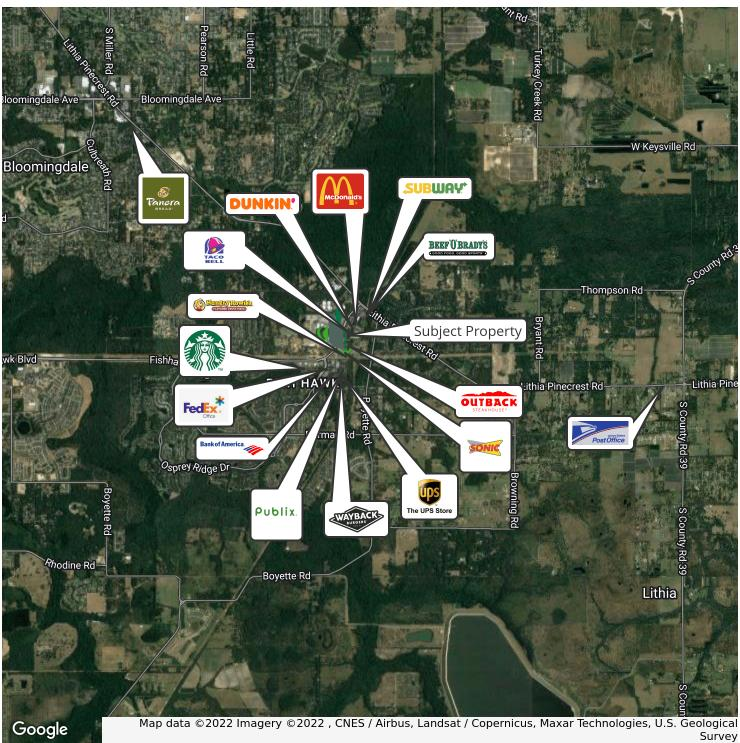




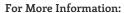


16643 FishHawk Blvd, Lithia, FL 33547

Retailer Map





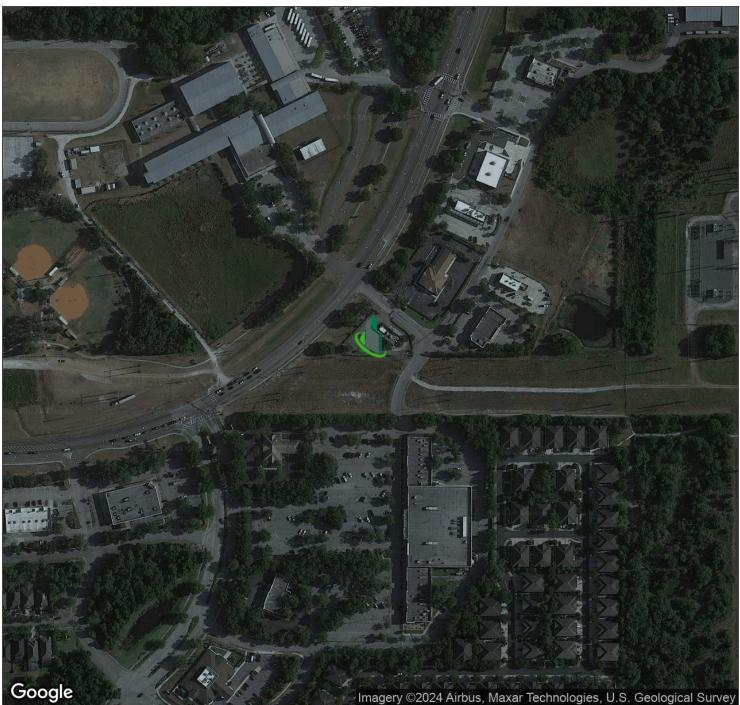







16643 FishHawk Blvd, Lithia, FL 33547

Aerial Map





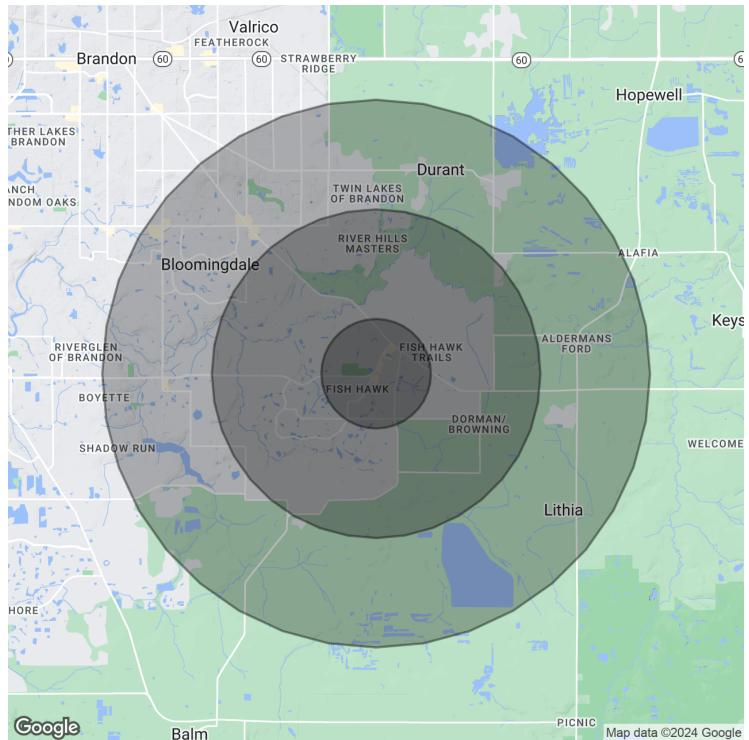




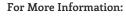


16643 FishHawk Blvd, Lithia, FL 33547

Demographics Map & Report











16643 FishHawk Blvd, Lithia, FL 33547

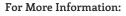
Demographics Map & Report

POPULATION	1 MILE	3 MILES	5 MILES
Total Population	2,149	22,880	63,407
Average age	34.6	37.0	38.0
Average age (Male)	32.5	36.2	37.6
Average age (Female)	35.8	36.8	37.6
HOUSEHOLDS & INCOME	1 MILE	3 MILES	5 MILES
Total households	719	7,241	20,553
# of persons per HH	3.0	3.2	3.1
Average HH income	\$122,686	\$119,871	\$106,601
Average house value	\$368,740	\$354,142	\$306,974
ETHNICITY (%)	1 MILE	3 MILES	5 MILES
Hispanic	13.6%	10.4%	12.7%
RACE	1 MILE	3 MILES	5 MILES
Total Population - White	1,827	19,589	54,555
% White	85.0%	85.6%	86.0%
Total Population - Black	178	1,283	4,139
% Black	8.3%	5.6%	6.5%
Total Population - Asian	22	701	1,793
% Asian	1.0%	3.1%	2.8%
Total Population - Hawaiian	0	0	0
% Hawaiian	0.0%	0.0%	0.0%
Total Population - American Indian	4	31	155
% American Indian	0.2%	0.1%	0.2%
Total Population - Other	86	552	1,049
% Other	4.0%	2.4%	1.7%

TRAFFIC COUNTS

Fishhawk Blvd & Lithia Pinecrest Rd 29,000/day







^{*} Demographic data derived from 2020 ACS - US Census