

For More Information: 813-254-6756 | EXT Michael Braccia, P.A. | mike@baystreetcommercial.com Scott Shimberg | scott@baystreetcommercial.com



Executive Summary



OFFERING SUMMARY

Available SF:

Lease Rate:

Year Built:

Building Size:

Zoning:

Market:

PROPERTY OVERVIEW

This 1,548 SF medical office has an ADA elevator to the second floor of the West Tower
of the Brandon Professional Building complex on Vonderburg Road. The space opens
to a 12 to 15 patient waiting area with reception office set to accommodate 4 to 5 staff
members. There is a large administrative office just to the left of the receptionist
office that connects to a private staff restroom, a nurse's station with an additional
sink, built-in cabinetry and a small desk, 3 exam rooms with sinks and built-in
cabinetry, and a 4th exam room with a larger sink and cabinetry that could also be
used as a laboratory. At the rear of the unit is a large physician's office with abundant
light and a private closet, a lockable medication closet, and a second ADA restroom
for patients. There is a rear access road that connects behind the building with access
to the HCA Florida Brandon Hospital campus that is close by.

Estimated CAM: \$6.00 Initial estimated monthly rent: \$3,451 (includes base rate + CAM + sales tax)

LOCATION OVERVIEW

Located in Brandon east of I-75 and south of Brandon Blvd (State Road 60), offering easy access to surrounding areas.

Traffic Count:

Bay Street Commercial | 611 West Bay Street | Tampa, FL 33606 | 813.625.2375 | www.baystreetcommercial.com

2



For More Information: 813-254-6756 | EXT Property Webpage: www.properties.baystreetcommercial.com/1110048-lease Michael Braccia, P.A. | mike@baystreetcommercial.com Scott Shimberg | scott@baystreetcommercial.com

o SF

1982

1,548 SF

PD - Planned

Development

Tampa-St

Petersburg-

Clearwater

13,500

Negotiable

Additional Photos



Bay Street Commercial | 611 West Bay Street | Tampa, FL 33606 | 813.625.2375 | www.baystreetcommercial.com

3



Suite 215 - 1,548 SF

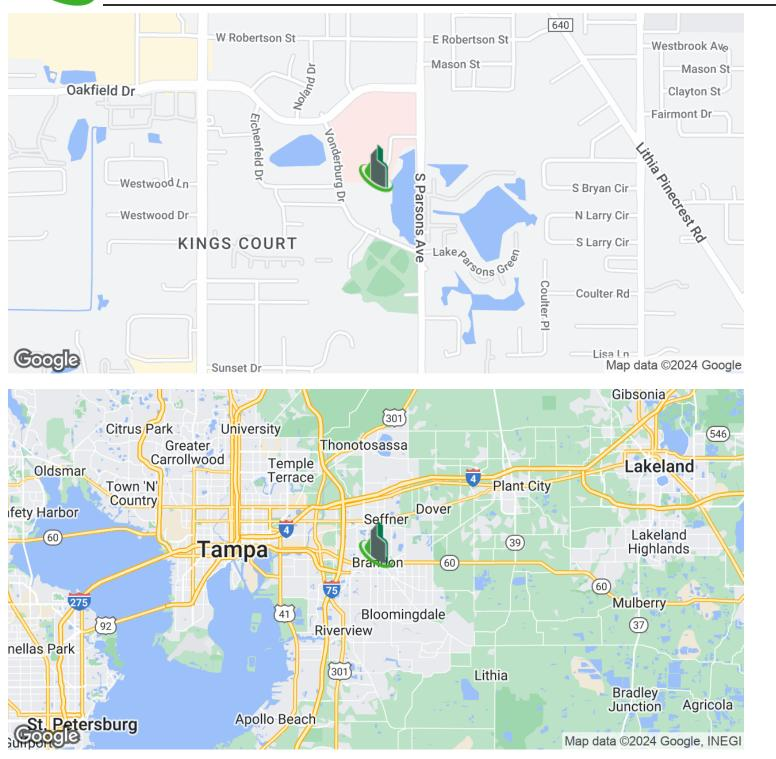


Bay Street Commercial | 611 West Bay Street | Tampa, FL 33606 | 813.625.2375 | www.baystreetcommercial.com

4



Location Map



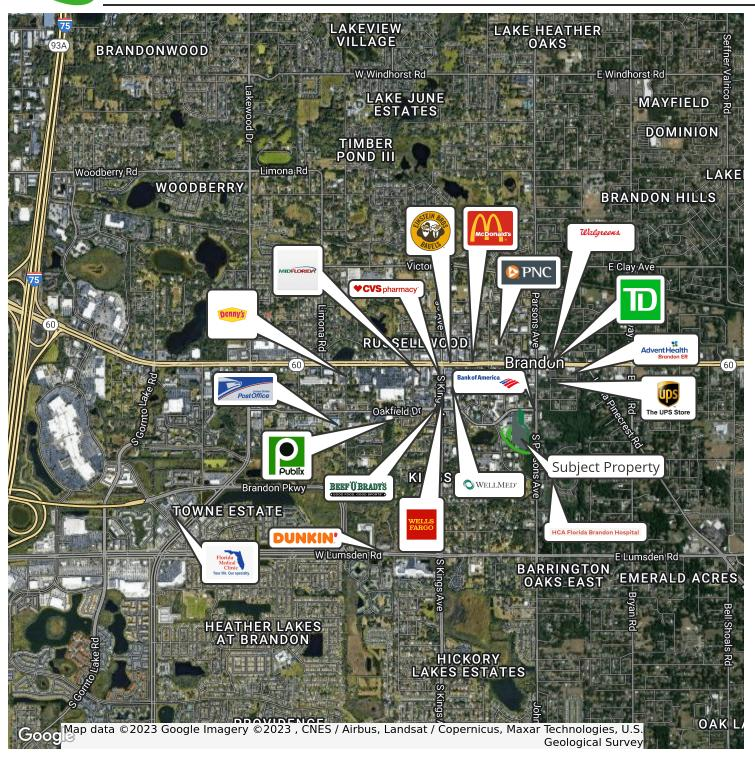
Bay Street Commercial | 611 West Bay Street | Tampa, FL 33606 | 813.625.2375 | www.baystreetcommercial.com



813-254-6756 | EXT **Property Webpage: www.properties.baystreetcommercial.com/1110048-lease Michael Braccia, P.A.** | mike@baystreetcommercial.com **Scott Shimberg** | scott@baystreetcommercial.com

For More Information:

Retailer Map

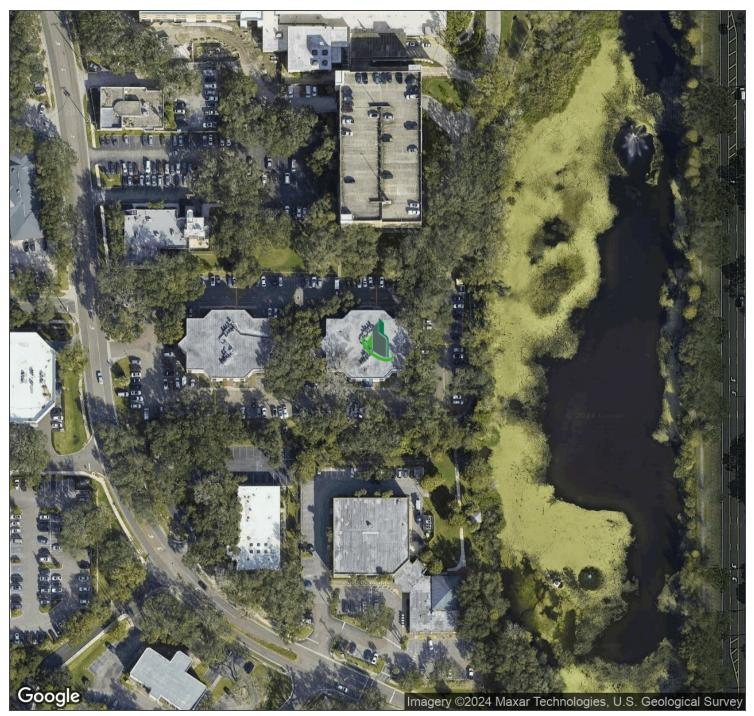


Bay Street Commercial | 611 West Bay Street | Tampa, FL 33606 | 813.625.2375 | www.baystreetcommercial.com





Aerial Map



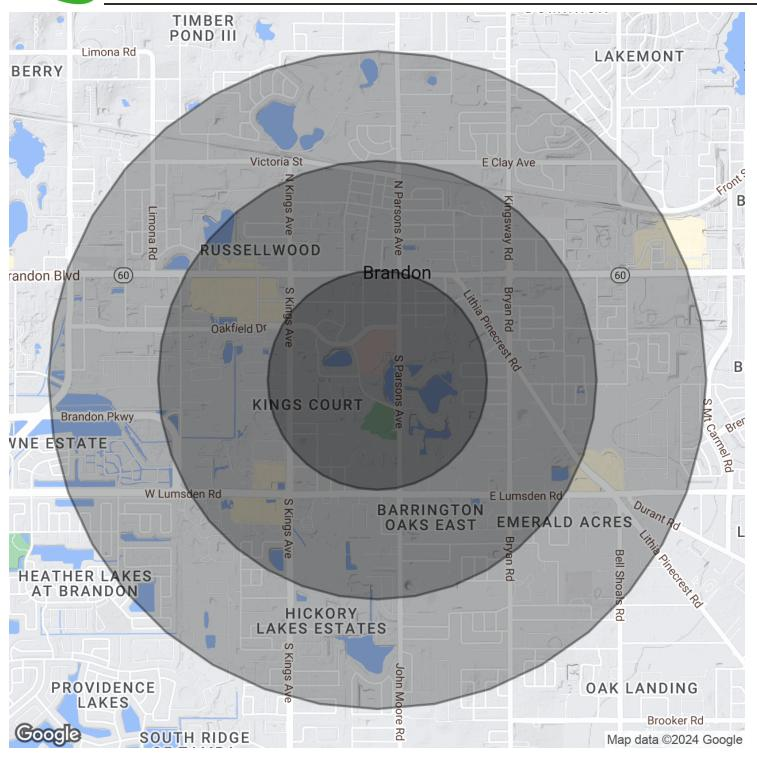
Bay Street Commercial | 611 West Bay Street | Tampa, FL 33606 | 813.625.2375 | www.baystreetcommercial.com

For More Information: 813-254-6756 | EXT Property Webpage: www.properties.baystreetcommercial.com/1110048-lease Michael Braccia, P.A. | mike@baystreetcommercial.com Scott Shimberg | scott@baystreetcommercial.com



7

Demographics Map & Report



Bay Street Commercial | 611 West Bay Street | Tampa, FL 33606 | 813.625.2375 | www.baystreetcommercial.com

8



813-254-6756 | EXT **Property Webpage: www.properties.baystreetcommercial.com/1110048-lease Michael Braccia, P.A.** | mike@baystreetcommercial.com **Scott Shimberg** | scott@baystreetcommercial.com

For More Information:



Demographics Map & Report

				_
POPULATION	0.5 MILES	1 MILE	1.5 MILES	
Total Population	1,684	8,419	23,262	
Average Age	31.3	38.7	38.5	
Average Age (Male)	27.3	35.8	36.0	
Average Age (Female)	38.9	42.2	41.4	
HOUSEHOLDS & INCOME	0.5 MILES	1 MILE	1.5 MILES	
Total Households	782	3,588	9,634	
# of Persons per HH	2.2	2.3	2.4	
Average HH Income	\$49,690	\$60,596	\$65,038	
Average House Value	\$158,328	\$158,094	\$166,813	
ETHNICITY (%)	0.5 MILES	1 MILE	1.5 MILES	
Hispanic	43.9%	34.7%	30.1%	
RACE	0.5 MILES	1 MILE	1.5 MILES	
Total Population - White	967	5,759	15,691	
% White	57-4%	68.4%	67.5%	
Total Population - Black	218	836	3,371	
% Black	12.9%	9.9%	14.5%	
Total Population - Asian	34	564	1,209	
% Asian	2.0%	6.7%	5.2%	
Total Population - Hawaiian	0	0	1	
% Hawaiian	0.0%	0.0%	0.0%	
Total Population - American Indian	0	45	121	
% American Indian	0.0%	0.5%	0.5%	
Total Population - Other	246	503	1,124	
% Other	14.6%	6.0%	4.8%	

TRAFFIC COUNTS

Vonderburg Dr & S Parsons Dr

13,500/day

* Demographic data derived from 2020 ACS - US Census

Bay Street Commercial | 611 West Bay Street | Tampa, FL 33606 | 813.625.2375 | www.baystreetcommercial.com

9

