

--

For More Information: 813-531-7468 | EXT Michael Braccia, P.A. | mike@baystreetcommercial.com Scott Shimberg | scott@baystreetcommercial.com



Executive Summary



OFFERING SUMMARY

Sale Price:	\$1,200,000
Price / SF:	\$132.60
Lot Size:	19,963 SF
Year Built:	1964
Building Size:	9,050 SF
Zoning:	SPI-AP-5 - (Special Public Interest - Airport)
Zoning: Market:	Public Interest -

PROPERTY OVERVIEW

This easily accessible 9,050 SF warehouse is located north of the Tampa Airport off Anderson Road. This is concrete block construction and has 2 grade level 15 ft roll up doors on each end of the building, 16 ft clear height throughout, and a mezzanine storage area over a portion of the 1500 SF office space. The building has a high capacity gas line supply, 3 phase - 800 amp electrical service and the septic system was replaced within the last 5 years. The warehouse also has an insulated roof which was resurfaced in 2013 and the entire building is air conditioned. Entire building was sealed and painted (Nov 2021). Current tenant expected to stay through May 2022.

LOCATION OVERVIEW

Located off Anderson Road south of W. Sligh Avenue and W. Hillsborough Avenue and east of the Veterans Express, offering easy access to surrounding areas.

Bay Street Commercial | 611 West Bay Street | Tampa, FL 33606 | 813.625.2375 | www.baystreetcommercial.com





Additional Photos




Bay Street Commercial | 611 West Bay Street | Tampa, FL 33606 | 813.625.2375 | www.baystreetcommercial.com





Additional Photos

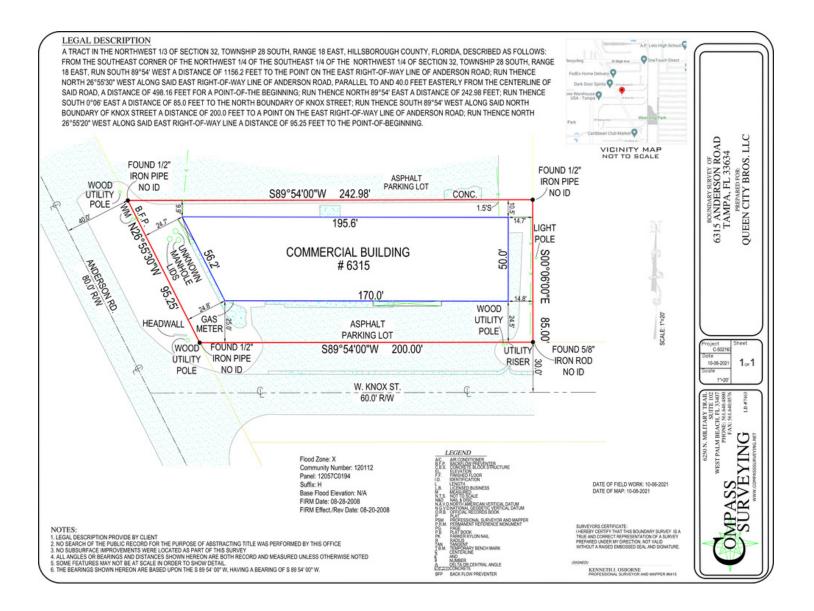


Bay Street Commercial | 611 West Bay Street | Tampa, FL 33606 | 813.625.2375 | www.baystreetcommercial.com

4



Site Plans

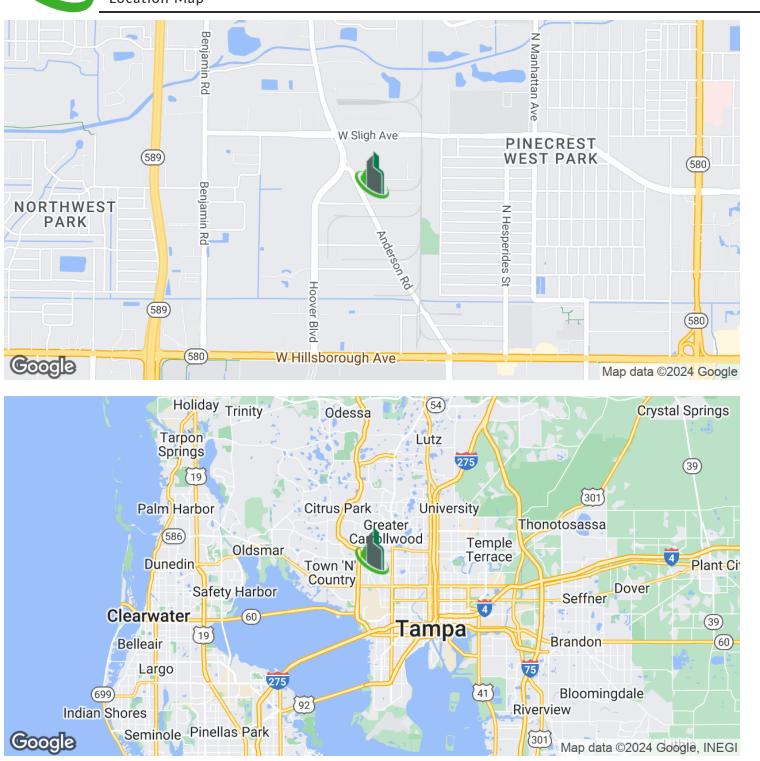


Bay Street Commercial | 611 West Bay Street | Tampa, FL 33606 | 813.625.2375 | www.baystreetcommercial.com





Location Map

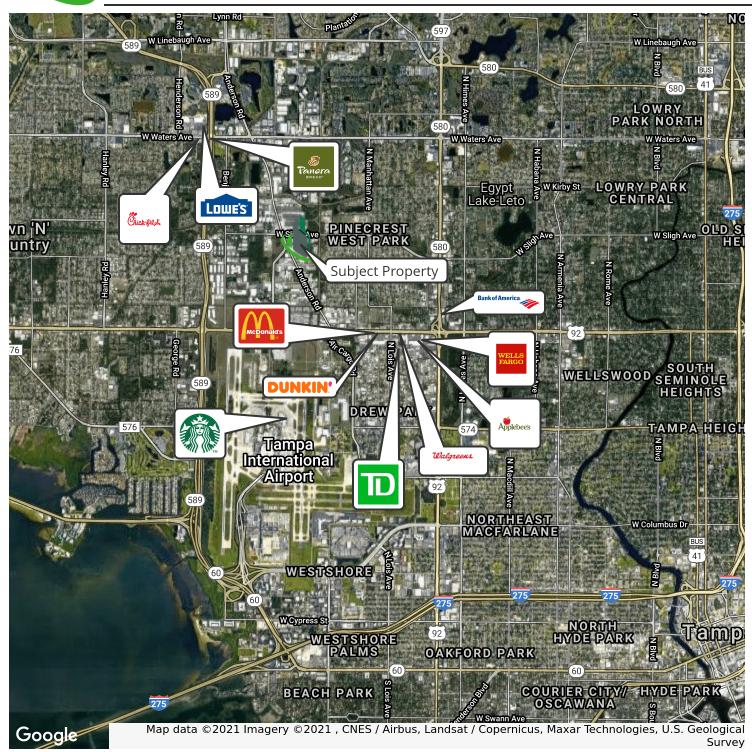


Bay Street Commercial | 611 West Bay Street | Tampa, FL 33606 | 813.625.2375 | www.baystreetcommercial.com

6



Retailer Map



Bay Street Commercial | 611 West Bay Street | Tampa, FL 33606 | 813.625.2375 | www.baystreetcommercial.com





Aerial Map

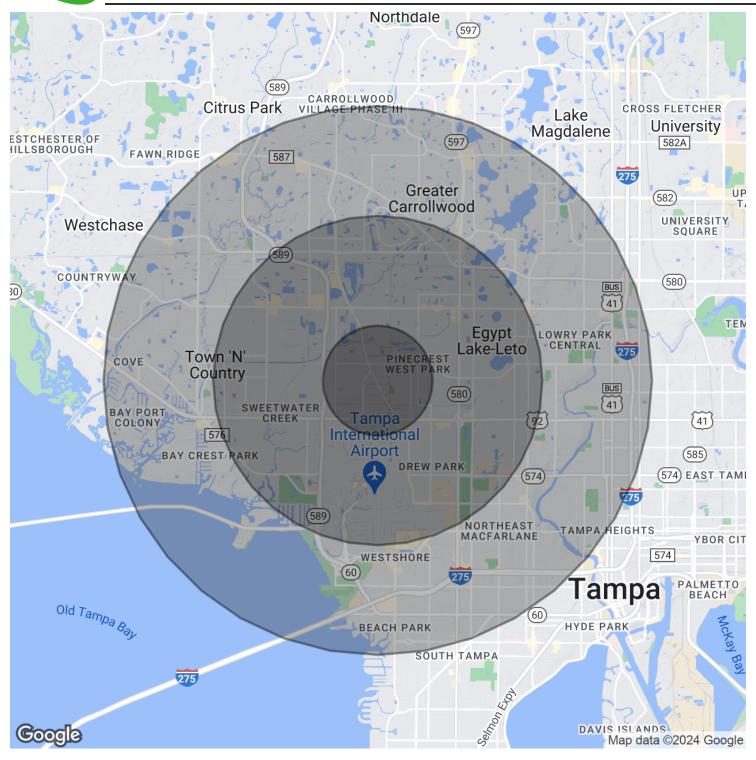


Bay Street Commercial | 611 West Bay Street | Tampa, FL 33606 | 813.625.2375 | www.baystreetcommercial.com

For More Information: 813-531-7468 | EXT Property Webpage: www.properties.baystreetcommercial.com/324998-sale Michael Braccia, P.A. | mike@baystreetcommercial.com Scott Shimberg | scott@baystreetcommercial.com



Demographics Map & Report



Bay Street Commercial | 611 West Bay Street | Tampa, FL 33606 | 813.625.2375 | www.baystreetcommercial.com

9



813-531-7468 | EXT **Property Webpage: www.properties.baystreetcommercial.com/324998-sale Michael Braccia, P.A.** | mike@baystreetcommercial.com **Scott Shimberg** | scott@baystreetcommercial.com

For More Information:



Demographics Map & Report

POPULATION	1 MILE	3 MILES	5 MILES
Total Population	8,179	88,256	251,670
Average Age	39.0	35.2	36.6
Average Age (Male)	36.8	33.2	35.2
Average Age (Female)	40.3	37.0	38.2
HOUSEHOLDS & INCOME	1 MILE	3 MILES	5 MILES
Total Households	2,798	34,298	101,240
# of Persons per HH	2.9	2.6	2.5
Average HH Income	\$45,378	\$50,150	\$58,067
Average House Value	\$166,767	\$187,763	\$218,206
ETHNICITY (%)	1 MILE	3 MILES	5 MILES
Hispanic	68.4%	52.4%	41.5%
RACE	1 MILE	3 MILES	5 MILES
		<u> </u>	
Total Population - White	6,719	68,033	194,961
Total Population - White % White	6,719 82.1%	68,033 77.1%	194,961 77.5%
% White	82.1%	77.1%	77.5%
% White Total Population - Black	82.1% 536	77.1% 9,887	77 . 5% 31,134
% White Total Population - Black % Black	82.1% 536 6.6%	77.1% 9,887 11.2%	77-5% 31,134 12.4%
% White Total Population - Black % Black Total Population - Asian	82.1% 536 6.6% 233	77.1% 9,887 11.2% 3,478	77.5% 31,134 12.4% 7,850
% White Total Population - Black % Black Total Population - Asian % Asian	82.1% 536 6.6% 233 2.8%	77.1% 9,887 11.2% 3,478 3.9%	77.5% 31,134 12.4% 7,850 3.1%
% White Total Population - Black % Black Total Population - Asian % Asian Total Population - Hawaiian	82.1% 536 6.6% 233 2.8% O	77.1% 9,887 11.2% 3,478 3.9% 1	77.5% 31,134 12.4% 7,850 3.1% 186
% White Total Population - Black % Black Total Population - Asian % Asian Total Population - Hawaiian % Hawaiian	82.1% 536 6.6% 233 2.8% 0 0.0%	77.1% 9,887 11.2% 3,478 3.9% 1 0.0%	77.5% 31,134 12.4% 7,850 3.1% 186 0.1%
 % White Total Population - Black % Black Total Population - Asian % Asian Total Population - Hawaiian % Hawaiian Total Population - American Indian 	82.1% 536 6.6% 233 2.8% 0 0.0% 58	77.1% 9,887 11.2% 3,478 3.9% 1 0.0% 720	77.5% 31,134 12.4% 7,850 3.1% 186 0.1% 1,844
 % White Total Population - Black % Black Total Population - Asian % Asian Total Population - Hawaiian % Hawaiian Total Population - American Indian % American Indian 	82.1% 536 6.6% 233 2.8% 0 0.0% 58 0.7%	77.1% 9,887 11.2% 3,478 3.9% 1 0.0% 720 0.8%	77.5% 31,134 12.4% 7,850 3.1% 186 0.1% 1,844 0.7%

TRAFFIC COUNTS

Anderson Rd & Hoover Blvd

8,600/day

* Demographic data derived from 2020 ACS - US Census

Bay Street Commercial | 611 West Bay Street | Tampa, FL 33606 | 813.625.2375 | www.baystreetcommercial.com

