

704 N Gilchrist Ave, Tampa, FL 33606

For More Information:

813-254-6756 | EXT 48

Michael Braccia, P.A. | mike@baystreetcommercial.com
Scott Shimberg | scott@baystreetcommercial.com





704 N Gilchrist Ave, Tampa, FL 33606

Executive Summary



OFFERING SUMMARY

Available SF: o SF

Lease Rate: Negotiable

Lot Size: 6,144 SF

Building Size: 1.120 SF

CI - Commercial Zoning:

Intensive

Market: North Hyde Park

Submarket: Tampa-St

> Petersburg-Clearwater

PROPERTY OVERVIEW

This 1,120 SF North Hyde Park office warehouse is one of the least expensive opportunities for ownership in this booming new development market. This 6,144 SF, CI (Commercial Intensive) zoned parcel is a perfect low cost redevelopment possibility for a freestanding office space within minutes to Downtown Tampa, University of Tampa, and Hyde Park.

LOCATION OVERVIEW

Located in the North Hyde Park area of Tampa, just west of North Boulevard and south of W. Cypress Street, with I-275 to the north and Kennedy Boulevard/60 to the south, offering a great location and easy access to surrounding areas.





704 N Gilchrist Ave, Tampa, FL 33606

Additional Photos













704 N Gilchrist Ave, Tampa, FL 33606

Additional Photos







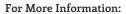






Bay Street Commercial | 611 West Bay Street | Tampa, FL 33606 | 813.625.2375 | www.baystreetcommercial.com

/.

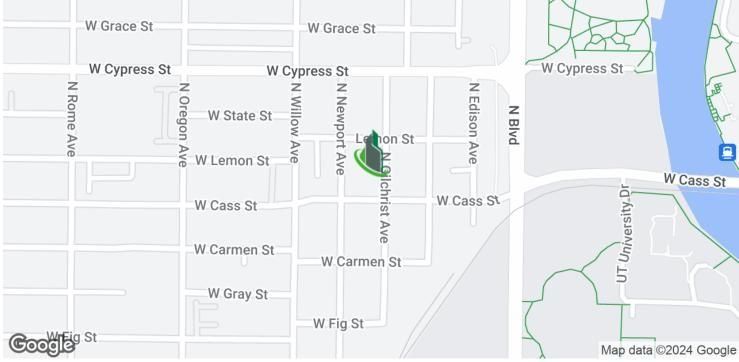


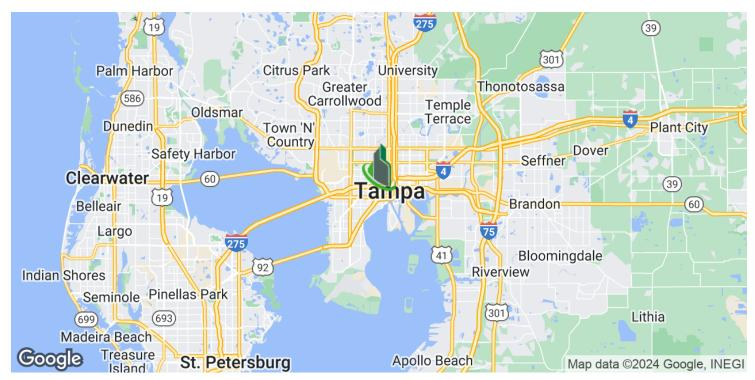




704 N Gilchrist Ave, Tampa, FL 33606

Location Maps





Bay Street Commercial | 611 West Bay Street | Tampa, FL 33606 | 813.625.2375 | www.baystreetcommercial.com

5



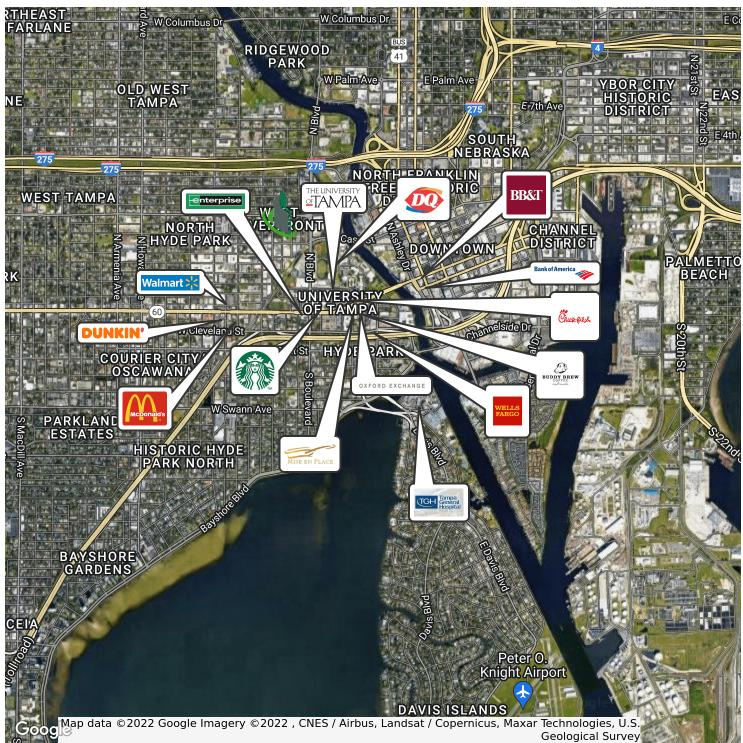






704 N Gilchrist Ave, Tampa, FL 33606

Retailer Map











704 N Gilchrist Ave, Tampa, FL 33606

Aerial Map





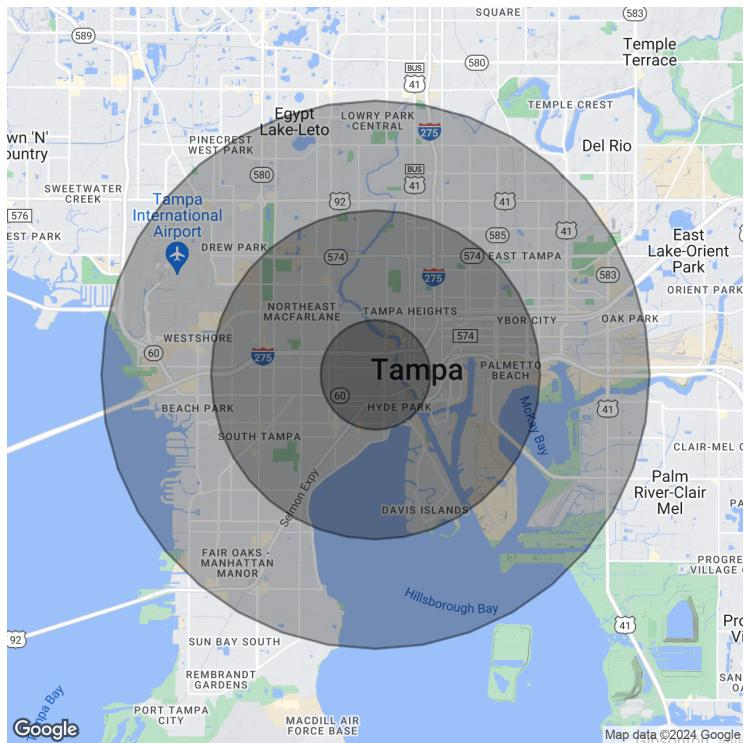






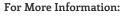
704 N Gilchrist Ave, Tampa, FL 33606

Demographics Map & Report



Bay Street Commercial | 611 West Bay Street | Tampa, FL 33606 | 813.625.2375 | www.baystreetcommercial.com

8







704 N Gilchrist Ave, Tampa, FL 33606

Demographics Map & Report

POPULATION	1 MILE	3 MILES	5 MILES
Total Population	16,847	97,648	223,366
Average age	26.2	36.4	37.0
Average age (Male)	25.0	35.0	35.4
Average age (Female)	27.8	37.7	38.4
HOUSEHOLDS & INCOME	1 MILE	3 MILES	5 MILES
Total households	6,699	43,400	93,291
# of persons per HH	2.5	2.2	2.4
Average HH income	\$56,425	\$71,784	\$70,270
Average house value	\$287,002	\$404,970	\$335,510
ETHNICITY (%)	1 MILE	3 MILES	5 MILES
Hispanic	13.6%	27.3%	27.6%
RACE	1 MILE	3 MILES	5 MILES
Total Population - White	7,975	66,251	153,590
% White	47.3%	67.8%	68.8%
Total Population - Black	8,027	24,500	53,798
% Black	47.6%	25.1%	24.1%
Total Population - Asian	125	1,875	4,527
% Asian	0.7%	1.9%	2.0%
Total Population - Hawaiian	8	72	108
% Hawaiian	0.0%	0.1%	0.0%
Total Population - American Indian	195	1,193	1,990
% American Indian	1.2%	1.2%	0.9%
Total Population - Other	369	2,291	5,333
% Other	2.2%	2.3%	2.4%

^{*} Demographic data derived from 2020 ACS - US Census

